# **ELPAC**

English Language Proficiency Assessments for California





# **Table of Contents**

Introductio	n	2
Uses of This Document		
Listening		
	Listening Overview	4
	Listen to a Short Exchange	5
	Listen to a Classroom Conversation	6
	Listen to an Oral Presentation	8
	Listen to a Speaker Support an Opinion	10
Reading		
	■ Reading Overview	12
	Read a Short Informational Passage	13
	Read a Student Essay	14
	Read a Literary Passage	17
	Read an Informational Passage	20
Writing		
	■ Writing Overview	23
	Describe a Picture	24
	■ Write About an Experience	27
	■ Write About Academic Information	29
	Justify an Opinion	32
Speaking		
	■ Speaking Overview	34
	■ Talk About a Scene	35
	■ Speech Functions	37
	■ Support an Opinion	38
	■ Present and Discuss Information	39
	■ Summarize an Academic Presentation	41
Additional	Resources	44

# Introduction

### What is the ELPAC?

The ELPAC, or English Language Proficiency Assessments for California, is the state's English language proficiency test for students whose primary language is other than English. The ELPAC helps to identify students who need help in learning English, so they can get the language support they need to do well in school and access the full curriculum. Every year, students who are English learners take the ELPAC to measure their progress in learning English.

The ELPAC is administered at these grades/grade spans:

- Kindergarten
- Grade one (1)
- Grade two (2)
- Grades three through five (3–5)
- Grades six through eight (6–8)
- Grades nine and ten (9–10)
- Grades eleven and twelve (11–12)

All grades/grade spans have test questions in four different domains: Listening, Reading, Writing, and Speaking. The Speaking test questions are administered one-on-one by a Test Examiner at all grades/grade spans. At kindergarten and grade 1, all test questions are administered one-on-one by a Test Examiner. At grades 2–12, Listening, Reading, and Writing sections are administered to groups of students.

# What is the Purpose of the Practice Test?

The Practice Test gives students, parents and families, teachers, administrators, and others an opportunity to become familiar with the types of test questions on the ELPAC. When students know what to expect on the test, they will be better prepared to demonstrate their English language proficiency.

The Practice Test includes examples of all of the types of questions that may appear in the actual assessment<sup>1</sup> but does not include the full number of questions that appear on the assessment.

The practice questions in this document include directions for the Test Examiner and test content for the student. The SAY symbol is used to indicate directions that the Test Examiner reads aloud to the student. During an actual test administration, the Test Examiner directions are not visible to the student.

Note that the Practice Test cannot be used to provide an ELPAC test score. The Practice Test can be used to familiarize students with the ELPAC test questions and tasks they will be asked to complete to demonstrate their English language proficiency.

<sup>&</sup>lt;sup>1</sup> On the Practice Tests, the same test questions may be included at multiple grades/grade spans when the question types are similar across those grades/grade spans. On the actual test, there are no common questions across grades/grade spans.

### For Students

Students can use this Practice Test to:

- Become familiar with the question types
- Learn how to provide their answers

By reviewing the Practice Test before the test day, students will understand what they will be asked to do. As a result, students will be able to focus on demonstrating their English language skills on the test day.

### For Parents and Families

Parents and families can use this Practice Test to:

- Understand the types of English language skills that students are expected to develop
- Understand what students need to be able to do on the actual test
- Understand the types of test questions that contribute to ELPAC test scores

By reviewing the Practice Test in advance with their children, parents and families can also help students prepare for the test.

### For Teachers

Teachers can use the Practice Test to:

- Understand the types of test questions that appear on the actual test
- Understand the alignment of the test questions with the 2012 *California English Language Development Standards, Kindergarten Through Grade 12* (2012 ELD Standards)
- Review with students and their families and help them become familiar with the test questions
- Create similar tasks for instructional purposes, with appropriate support, for their students

Of course, teachers should also have their students practice a variety of exercises that do not appear on the ELPAC to help students develop in all areas described by the 2012 ELD Standards.

### For Administrators

Administrators can use the Practice Test to:

- Become familiar with types of test questions
- Communicate with students, families, and teachers about the skills assessed in the test

Administrators can also use the Practice Test as a resource when creating professional development opportunities for educators.

For more information about the ELPAC, please review the Additional Resources section at the end of this Practice Test.

# **Listening Overview**

The goal of the Listening domain in an actual test setting is to provide information about an English learner's ability to listen actively and interpret and comprehend grade-appropriate and increasingly complex spoken English (e.g., conversations and oral presentations) in a range of social and academic contexts.

The Listening task types include stand-alone questions as well as sets that include a conversation or presentation followed by three to four questions. These oral presentations mimic the language students hear and need to understand to engage in school-based social interactions and academic activities. The language students hear at school varies by the speaker, the speaker's audience, and the context in which speaking occurs. The different Listening task types reflect this variation.

Conversations and presentations are developed so that proficient listeners can comprehend all of the information needed to respond to the corresponding questions. The questions test comprehension of important parts of the oral presentation and do not require that students memorize small details. To decrease students' need to memorize as they listen, the conversations, stories, and presentations include appropriate context; that is, they include enough information so that meaning is clear. The conversations, stories, and presentations also include language that reinforces important points and presents new concepts clearly.

All Listening questions are multiple choice with three answer choices. Each of the Listening questions is aligned with one or more of the 2012 ELD Standards. Alignment with the standards is provided with each task type on the pages that follow.

In grades 6–8, the Listening domain is administered in a group setting. The directions, conversation or presentation, questions, and answer choices are delivered via audio recordings that are played through a secure online portal. Note that the audio recordings are not provided with this Practice Test; however, the audio scripts are included.

Answer Key: 1. A, 2. B, 3. A, 4. C, 5. C, 6. A, 7. B, 8. A, 9. B, 10. A, 11. B, 12. C

### **LISTENING** Listen to a Short Exchange

In this task type, students listen to a recording of a short conversation between two speakers in a school context. Students then answer one question about the conversation.

Aligned 2012 ELD Standards: PI.A.1, PI.B.5, PII.A.2<sup>2</sup>

### **Narrator**

Listen to a conversation between a girl and a boy. Listen carefully. You will hear the conversation only once. After listening, you will answer a question.

#### Girl

I love how we can mix paint together to make new colors. But when we mix red and blue paint, it's supposed to turn purple.

### Boy

You're right, but this still looks blue. We need to add more red paint to the bowl.

- 1
- Why are the girl and boy going to add more paint to the bowl?
- A because they want the paint to change color
- B because they do not have enough paint for their pictures
- C because they are following the teacher's directions

ELPAC Practice Test—Grades 6–8

Listening

<sup>&</sup>lt;sup>2</sup> The standards have been labeled to indicate Part I, Part II, or Part III (PI, PII, PIII); the mode (in PI, A = Collaborative, B = Interpretive, C = Productive) or process (in PII, A = Structuring Cohesive Texts, B = Expanding and Enriching Ideas, C = Connecting and Condensing Ideas); and the standards number (in PI, 1–12; in PII, 1–7). For the 2012 ELD Standards, please see the link in the Additional Resources section.

### **LISTENING** Listen to a Classroom Conversation

In this task type, students listen to a recording of a conversation between two speakers in a classroom context. Students then answer three questions about the conversation.

Aligned 2012 ELD Standards: PI.A.1, PI.A.3, PI.B.5

### **Narrator**

Listen to a conversation between a boy and a girl. Listen carefully. You will hear the conversation only once. After listening, you will answer some questions.

### Boy

Wow! The school book fair has so many tables. When I carried books inside this morning, the tables weren't here yet.

### Girl

I know! Could you give me a hand putting the snacks out?

### Boy

Sure! There's space on the table near the door—let's put the snacks there.

### Girl

Good idea. So—what kind of books are you going to look for?

### Boy

I like stories about nature—you know, books that talk about different plants and animals. What about you?

### Girl

I recently started reading adventure books, but I'm not sure they'll have any. When we finish working, let's ask Mrs. McBride about the books they'll have here today. She's the teacher in charge.

- 2 What are the students doing?
  - A cleaning tables
  - **B** setting up a school event
  - **C** studying in the school library
- 3 What kinds of books does the boy like?
  - A books about nature
  - B books about outer space
  - C books about adventure
- 4 What will the students probably do next?
  - A eat some snacks
  - **B** read books
  - **C** talk to a teacher

### **LISTENING** Listen to an Oral Presentation

In this task type, students listen to a recording of an oral presentation on an academic topic. Students then answer four questions about the information. During an actual administration of this task type, students may take notes in their Test Book.

Aligned 2012 ELD Standards: PI.B.5, PI.B.7, PI.B.8, PII.A.1

#### **Narrator**

Listen to a teacher talking to his students about apples. Listen carefully. You will hear the information only once. After listening, you will answer some questions. As you listen, you may use the blank areas in your Test Book to take notes.

### Man

Have you ever noticed when you're eating an apple that the inside part that's usually white when you first bite into it starts to turn brown after a while? Why does the inside of an apple start to turn brown?

Well, it's because of what apples have inside of them. Apples have a certain type of enzyme in them. When you bite into the apple, oxygen in the air reaches the enzyme in the apple. When the oxygen reaches the enzyme, the apple starts to turn brown. An apple's skin protects the inside from the air. But once you take a bite and break the skin, the enzyme helps begin a chemical reaction. This reaction doesn't only happen with apples. Many different plants also contain this type of enzyme and will turn brown when their inner tissue meets the oxygen in the air. Sometimes, this reaction is used while making products that we recognize for their brown color. For example, this reaction is used to produce the brown color in drinks that people know and love like coffee, tea, and cocoa.

Now, drinking a cup of brown tea might seem more appetizing than eating brown apple slices. So, if you don't want to eat brown apples, there are some things you can do to slow down the process. After you cut the apple, you can squeeze lemon juice onto it or dip it in a glass of orange juice. Some fruits, such as lemons and oranges, contain citric acid, which will slow down the browning.



- 5 What is the teacher mainly discussing?
  - A how to cut an apple
  - **B** the differences between enzymes
  - C why apples change color
- 6 What does the teacher say that apples have inside of them?
  - A a type of enzyme
  - B a lot of oxygen
  - C citric acid
- 7 Why is the skin of the apple important?
  - A It keeps air inside the apple.
  - **B** It protects the inside of the apple from air.
  - **C** It holds all of the apple's flavor.
- 8 Why does the teacher talk about tea?
  - **A** to explain how the same reaction occurs in other foods
  - B to suggest a way to use brown apples
  - **C** to describe the color of different apple skins

### **LISTENING** Listen to a Speaker Support an Opinion

In this task type, students listen to a recording of an extended conversation between two speakers in a school context. In the conversation, one classmate provides support for an opinion. Students then answer four questions about the conversation and the support given for the opinion. During an actual administration of this task type, students may take notes in their Test Book.

Aligned 2012 ELD Standards: PI.A.3, PI.B.5, PI.B.7, PI.B.8, PII.A.1

### **Narrator**

Listen to a conversation between two students. The boy is discussing his opinion about walkable spaces. Listen carefully. You will hear the conversation only once. After listening, you will answer questions about the conversation and the evidence the boy gives to support his opinion. As you listen, you may use the blank areas in your Test Book to take notes.

### Boy

Every night when I take my dog for a walk, it's <u>so</u> frustrating. The streets are super crowded with cars!

### Girl

I know! It's the same for me when I walk <u>my</u> dogs. ... *[implying that nothing can be done about it ]* But, then again, we do <u>need cars</u>.

### Boy

That's true ... but in some places, they're creating areas where people can walk <u>without</u> cars in their way. These areas are called walkable spaces ... we just learned about it in my social studies class.

### Girl

Your social studies class sounds interesting!

### Boy

Definitely. And, so ... by walking from place to place, people benefit from the exercise. And if more people are walking, then there are fewer cars. And that means less pollution. Car exhaust is a major source of air pollution, you know.

### Girl

Yes, pollution's a big problem. So then ... why aren't there more walkable spaces?

### Boy

That's what I was wondering, so I looked it up on the Internet. Here's what I found out: basically, at some point in the past, a lot of community leaders thought that cars and other motor vehicles were <u>very</u> important ... so <u>important</u> that they built cities and towns around the idea that most people would be traveling that way. They just didn't give much thought to people who might want to get around by walking. They figured everyone preferred to drive.

### Girl

I see. So ... isn't it kind of too late, then? I mean, we can't rebuild entire cities.

### Boy

[agreeing] No, but ... we can create more <u>walkable spaces</u>. Some streets can be blocked off so cars can't drive on them at all. And on other streets, barriers can be put up to protect new walking areas from automobile traffic.

### Girl

And how about ... [tossing out an idea] public transportation? I mean, if more people used buses and trains and things like that, then there wouldn't be as many cars on the road. I know buses are still motor vehicles that drive on the streets ... but they can carry a lot more people than a car can, right?

### Boy

Sure! If more people used public transportation, that would certainly be a step in the right direction.

- 9 Why does the boy mention walking his dog?
  - A to give an example of a common daily activity
  - B to introduce a problem he has faced
  - **C** to suggest that he and the girl have similar interests
- 10 Where did the boy first learn about walkable spaces?
  - A in a class at school
  - B from a magazine article
  - **C** on the Internet
- 11 What does the boy say about pollution?
  - A It has many different sources.
  - **B** It would decrease if fewer people drove cars.
  - **C** It is a problem that has grown worse over the years.
- 12 What explanation does the boy give for the lack of walkable spaces?
  - A There is not enough public demand to create walkable spaces.
  - **B** Communities do not have enough money to create walkable spaces.
  - **C** Communities were designed with a focus on traveling by automobile.

# **Reading Overview**

The goal of the Reading domain in an actual test setting is to provide information about an English learner's ability to closely read increasingly complex grade-level text, offer interpretations and ideas about the text, and analyze how writers use vocabulary and other language resources.

The Reading task types include stand-alone questions (in the Initial Assessment only) as well as sets that include a passage or text followed by two to eight questions. The Reading sets include a wide range of literary and informational texts that reflect a variety of genres and topics corresponding to the *California Common Core State Standards for English Language Arts & Literacy in History/Social Studies, Science, and Technical Subjects.* These standards correspond to the 2012 ELD Standards. These may include stories, descriptions, procedures, reports, and explanations.

The Reading questions are multiple choice with four answer choices. Each of the Reading questions is aligned with one or more of the 2012 ELD Standards. Alignment with the standards is provided with each task type on the pages that follow.

In grades 6–8, the Reading domain is administered in a group setting. Students read the directions, text, questions, and answer choices independently. Students may take notes for all Reading task types during an actual test administration and are allowed to mark up the Reading passages in their Test Book.

Answer Key: 1. D, 2. B, 3. C, 4. A, 5. B, 6. D, 7. A, 8. B, 9. C, 10. B, 11. C, 12. D, 13. A, 14. C, 15. A, 16. B, 17. B, 18. C, 19. D, 20. C, 21. B

### **READING** Read a Short Informational Passage

In this task type, students read a short informational passage. Students then answer three questions about the passage. For this Practice Test, there are only two questions included.

Aligned 2012 ELD Standards: PI.B.6, PI.B.7, PI.B.8, PII.A.1, PII.A.2<sup>3</sup>

### Read the text. Answer Numbers 1 and 2.

Bells can get a lot of people's attention. They are used to tell people about major events. One bell is even an American landmark. This bell is the Liberty Bell, and it is on display in Philadelphia, Pennsylvania. It is most well-known for its large crack. It was rung only on special occasions in history. It rang when the Declaration of Independence was signed. It rang when the United States Constitution was approved. It used to ring on George Washington's birthday.

The Liberty Bell has traveled to many towns and cities in the United States. In 1915 it even traveled to San Francisco, California, by train. It continues to be a symbol of freedom for everyone to enjoy.

### What is the main idea of the text?

1

- **A** Bells can get a lot of people's attention.
- **B** George Washington helped make the Liberty Bell.
- **C** The Liberty Bell traveled by train.
- **D** The Liberty Bell is an important landmark.

## 2 When was the Liberty Bell NOT rung?

- A on George Washington's birthday
- B at an important event in San Francisco
- **C** at the signing of the Declaration of Independence
- **D** at the signing of the Constitution

The standards have been labeled to indicate Part I, Part II, or Part III (PI, PII, PIII); the mode (in PI, A = Collaborative, B = Interpretive, C = Productive) or process (in PII, A = Structuring Cohesive Texts, B = Expanding and Enriching Ideas, C = Connecting and Condensing Ideas); and the standards number (in PI, 1–12; in PII, 1–7). For the 2012 ELD Standards, please see the link in the Additional Resources section.

### **READING** Read a Student Essay

In this task type, students read a persuasive, informational essay presented as if written by a peer. The essay is related to a school or social issue. Students then answer eight questions about the essay.

Aligned 2012 ELD Standards: PI.B.6, PI.B.7, PI.B.8, PII.A.1, PII.A.2, PII.C.6, PII.C.7

# A student has written an essay. The essay may include errors. Read the essay. Then answer Numbers 3 through 10.

### **Should School Start Later?**

- 1 Everybody knows that teenagers are sleepy in school. Too many students do not get the recommended number of hours of sleep they need in order to make it through the day. Although a number of factors influence this, it would help to change the time teenagers are expected to begin school each morning. A later start time would give students enough sleep to be better prepared to learn.
- 2 Many studies have been conducted on how much sleep students need. Most of this research has shown that teenagers need at least 7 to 9 hours of sleep each night. A teenager is going through a lot of biological changes. During sleep, important brain activity and functions are performed to manager these changes. Only 15% of teenagers surveyed report getting at least 8 hours of sleep during the school week.
- When teenagers do not get enough sleep, bad <u>things</u> can result. Students can become easily irritable and cranky. These problems can lead to behavioral problems and become an obstacle to academic success. Students who lack adequate sleep tend to make more impulsive decisions and take more risks. Students suffering from sleep deprivation have reduced attention, and it may be harder for them to concentrate on complex tasks and assignments. These traits have always been hallmarks of teenage life.
- 4 Teenagers can lose sleep for a number of reasons. Some of these reasons involve the internal biology and chemistry of the teenage body. For instance, due to changes within teenagers' bodies, their internal clocks push back the time they are ready to sleep. Teenagers may want to go to sleep at 9 p.m. but their bodies just will not let them until 11 p.m. This biological cause of sleeplessness may also be connected to a teen's use of electronics at nighttime. The exposure to light and mental activity can further disrupt a teenager's sleep pattern, making it harder to fall asleep.
- Teenagers also face external forces that keep them up at night. Homework demands, sports practices and games, and jobs may keep teenagers out of the house and active late into the evening. Teenagers' social schedule may also keep them up late. Since teenagers often need more sleep than their parents and younger siblings, it may be difficult for teenagers to sleep in, even on weekend mornings.
- 6 Although we cannot control many of the other variables, one factor we should consider is starting school later once students become teenagers. Starting school later will allow teenagers to adjust to the shift in their bodies' biological clocks and increased outside-of-school commitments. A well-rested teenager would be better prepared and more attentive to learning.

- 3 Which statement BEST states the main idea of the student's essay?
  - A School days should be shorter.
  - **B** Teenagers are learning how to manage their time well.
  - **C** Teenagers should go to school later in the day.
  - **D** Fewer courses should be offered in middle and high schools.
- What do the words going through MOST NEARLY mean as they are used in paragraph 2?
  - A experiencing
  - **B** encouraging
  - **C** considering
  - **D** enjoying
- Which sentence from the student's essay supports the idea that most teenagers are not currently getting the correct amount of sleep?
  - A Most of this research has shown that teenagers need at least 7 to 9 hours of sleep each night.
  - **B** Only 15% of teenagers surveyed report getting at least 8 hours of sleep during the school week.
  - C Students who lack adequate sleep tend to make more impulsive decisions and take more risks.
  - **D** Teenagers can lose sleep for a number of reasons.
- 6 Read this sentence from paragraph 2 of the student's essay.

During sleep, important brain activity and functions are performed <u>to manager</u> these changes.

Choose the correct option to replace the underlined words.

- A to managing
- **B** to management
- C to managed
- **D** to manage

- What word is the MOST EFFECTIVE replacement for the word "things" in paragraph 3?
  - A consequences
  - **B** examples
  - C timing
  - **D** awkwardness
- What evidence does the student writer use to support the idea that teenagers have a biological need to sleep?
  - **A** Teenagers can have a busy social schedule that keeps them up late.
  - **B** The internal body clocks of students change when they become teenagers.
  - **C** Students have too much homework after school.
  - **D** Teenagers like to watch TV or play games late into the evening.
- According to the student's essay, what is an EXTERNAL factor that can lead to sleeplessness in teenagers?
  - A difficulty concentrating on complex tasks and assignments
  - **B** body clocks that have been readjusted
  - **C** a home environment where parents and younger siblings do not need as much sleep
  - D starting schools later
- 10 Read this sentence from paragraph 5.

<u>Homework demands</u>, <u>sports practices and games</u>, <u>and jobs</u> may keep teenagers out of the house and active late into the evening.

# What is the MOST EFFECTIVE way to combine the ideas in the underlined phrase?

- A Homework assignments, jobs, and practices for games
- **B** The demands of homework, sports, and a job
- **C** Completing homework, competing in sports, working at a job, or practice with a team
- **D** Various after-school demands, like homework, sports games, sports practices, and jobs

### **READING** Read a Literary Passage

In this task type, students read a literary passage. Students then answer six questions about the passage. Aligned 2012 ELD Standards: PI.B.6, PI.B.7, PI.B.8, PII.A.1, PII.A.2

### Read the story. Answer Numbers 11 through 16.

- 1 "How was school today, Ethan?" Ethan's mom asked as he climbed into the car. She was always curious to know about his day.
- 2 "Fine," Ethan muttered as he began rummaging through his bag. He never really understood what he was supposed to tell her. It had been a perfectly ordinary day at school.
- 3 "What did you do?" she asked again, trying to start a conversation.
- 4 "Nothing," Ethan replied, now barely listening. He had already turned his attention to the three text messages awaiting him on his phone.
- 5 Ethan's mom sighed. "I'm pretty sure that I wasn't this distracted when I was your age," she remarked. "Your grandmother and I used to have actual conversations."
- 6 "Huh?" Ethan asked. He hadn't really been listening.
- 7 "Nothing," his mother replied sadly as she started the car and drove slowly away from the school.
- 8 Ten minutes later, Ethan finally looked up from his phone. "What are we doing here?" he asked, noticing they were at a supermarket he had never been to before.
- 9 "Grandma is coming over for dinner tonight and this is the recipe for her favorite raspberry cheesecake," Ethan's mom said as she pulled a piece of paper out of her purse. "I know this place will have all the ingredients we'll need. I thought you could help me find the ingredients and then help me make it."
- 10 Ethan groaned. He hated grocery shopping, and the idea of spending all afternoon baking instead of playing his favorite video game was not particularly appealing. However, he knew his grandmother would love the cheesecake, so he reluctantly agreed.
- 11 Surprisingly, Ethan enjoyed finding the ingredients, and, as he helped his mom in the kitchen when they got home, he realized that he was actually having fun. Ethan enjoyed measuring all of the ingredients while his mom prepared the baking trays. While all of this was happening, the two actually talked, and Ethan remembered several interesting things from school that had happened that day. It was great to see his grandmother again at dinner too. It had been several weeks since Ethan had last seen her, and he realized that he had a lot to tell her.

ELPAC Practice Test—Grades 6–8 Reading

- 12 "Wow, Ethan, I don't think I've heard you speak this much in a long time," Ethan's mom teased as she brought out the raspberry cheesecake that she and Ethan had prepared.
- "Well, look who's talking, Norah!" Ethan's grandmother said gently to his mother. "When you were Ethan's age, you used to spend your whole life in your room! And when I asked you how school was, you'd just shrug or say nothing."
- 14 Ethan's mother turned pink. "That's not true!" she protested.
- 15 "In fact," Ethan's grandmother winked at Ethan, "I had to get her to help me make this very raspberry cheesecake to even get her to talk to me."
- 16 From the other side of the room, Ethan's phone beeped. But Ethan realized that this conversation with his mother and grandmother was much more interesting.
- 11 What is the main theme of the story?
  - **A** Learning about ancestors can be interesting.
  - **B** Working hard at something can be very rewarding.
  - **C** Enjoying activities together can make relationships stronger.
  - **D** Technology can make it easier to keep in touch with friends.
- 12 What word best describes Ethan's attitude at the beginning of the story?
  - A disappointed
  - **B** independent
  - **C** confident
  - **D** distant

### 13 Why does Ethan's mother sigh in paragraph 5?

- A She is frustrated that Ethan is not talking to her.
- **B** She is annoyed that Ethan brought his phone to school.
- **C** She is unhappy because she misses Ethan's grandmother.
- **D** She is tired and not looking forward to driving for a long time.

## 14 What can be inferred about Ethan during the car ride to the supermarket?

- **A** He was looking forward to baking with his mom.
- **B** He was expecting to go to a new supermarket.
- **C** He spent the whole time using his phone.
- **D** He was listening to music on his phone.

## 15 Why is paragraph 11 important to the story?

- A It serves to change the tone of the story.
- **B** It identifies a conflict between the characters.
- **C** It creates suspense by placing the characters in an unfamiliar environment.
- **D** It provides more information about an idea mentioned in the previous paragraph.

# What does Ethan's grandmother MOST LIKELY mean when she says, "Well, look who's talking," to Ethan's mother?

- A She is informing Ethan's mother that Ethan is talking.
- **B** She is reminding Ethan's mother that she used to be like Ethan.
- **C** She is telling Ethan's mother not to interrupt when Ethan is speaking.
- **D** She is agreeing with Ethan's mother that Ethan does not talk very much.

ELPAC Practice Test—Grades 6–8 Reading

### **READING** Read an Informational Passage

In this task type, students read an informational passage. Students then answer six questions about the passage. For this Practice Test, there are only five questions included.

Aligned 2012 ELD Standards: PI.B.6, PI.B.7, PI.B.8, PII.A.1, PII.A.2

### Read the text. Answer Numbers 17 through 21.

Today, voting for government officials is a special right shared by United States citizens who are eighteen years old and older. Each person can vote only once in an election, and voting is done in secret. That means voters do not have to tell anyone who they voted for. Although some practices remain the same, some voting practices have changed over time.

A long time ago, in order to vote, you had to be male and own land. This meant that only a small group of men could vote. Over time, the right to vote was extended to more and more people. This happened because of the hard work of people like Martin Luther King, Jr. and Susan B. Anthony. With more people voting, new practices were needed.

Years ago voting looked very different than it does today. For many years, voting was not done in secret. Voters had meetings at public buildings. They would raise their hands or voices to show who they wanted to vote for. In some cases, voters would line up on different sides of a room to show who they were voting for.

Today, voters go to polling sites where they can vote. In some states, voters mark their choices on paper slips, called ballots. Some people even send in their ballot by mail. In other places, paper ballots have been replaced with voting machines. As new technologies are created, voting will probably continue to change.

# 17

### What is the main idea of the text?

- A United States citizens who are adults can vote.
- **B** Voting practices have changed over time.
- **C** More people are voting than ever before.
- **D** Technology will allow people to vote in different ways.

18

### Read this sentence from paragraph 2.

Over time, the right to vote was extended to more and more people.

### What does the word extended MOST LIKELY mean in the sentence?

- A continued
- **B** straightened
- **C** given
- **D** shown
- 19

# Why does the author mention Martin Luther King, Jr. and Susan B. Anthony?

- **A** They were part of a small group of voters.
- **B** They worked hard to win elections.
- **C** They invented the secret ballot.
- **D** They helped many people become voters.
- 20

# Which sentence from the text BEST describes how people voted in the past?

- A Although some practices remain the same, some voting practices have changed over time.
- **B** With more people voting, new practices were needed.
- **C** They would raise their hands or voices to show who they wanted to vote for.
- **D** In other places, paper ballots have been replaced with voting machines.

21

### First, read the definitions of the word mark.

mark v. 1. to indicate a location 2. to make a symbol or word 3. to assign a grade 4. to celebrate

### Then read this sentence from paragraph 4.

In some states, voters mark their choices on paper slips, called ballots.

# What definition best matches the meaning of <u>mark</u> as it is used in the sentence?

- A definition 1
- B definition 2
- C definition 3
- **D** definition 4

# **Writing Overview**

The goal of the Writing domain in an actual test setting is to provide information about an English learner's ability to write literary and informational texts to present, describe, and explain ideas and information in a range of social and academic contexts.

The Writing task types include stand-alone questions as well as sets that include a picture, graphic organizer, and/or a written text followed by two to four questions. These sets provide authentic contexts for students to interact via written English and compose literary and informational texts.

All Writing questions are constructed response; that is, students answer the questions in writing. Each of the Writing questions is aligned with one or more of the 2012 ELD Standards. Alignment with the standards is provided with each task type on the pages that follow.

In grades 6–8, the Writing domain is administered in a group setting. The Test Examiner reads the directions and explains the task types to the students. Students then read the directions, written texts, and questions independently. Students may take notes for all Writing task types during an actual administration and are allowed to plan their writing in their Test Book before they begin writing each response.

ELPAC Practice Test—Grades 6–8 Writing

### **WRITING** Describe a Picture

In this task type, students look at a picture and read a short paragraph presented as if written by a peer. The picture and paragraph are related to a social or academic activity. Students then make additions and edits to the paragraph.


The set that follows provides the types of questions that may appear in the Summative Assessment. Only two questions are included in the Summative Assessment.

Aligned 2012 ELD Standards: PI.A.2, PII.C.6, PII.B.3, PII.B.4, PII.B.5, PII.C.74

### **Rubric, Questions 1-4**

Score	Descriptors			
2	• The response consists of a complete sentence that fully addresses the task (by adding details, correcting errors, condensing or connecting ideas, or expressing something that might happen next).			
	Grammar and word choice are appropriate.			
1	• The response shows an attempt to write a sentence that addresses the task, but the sentence is not correct or fully appropriate.			
	There are errors in grammar and word choice.			
0	• Response copies the prompt, contains no English, does not relate to the prompt, or includes only "I don't know."			

You and your partner need to describe a picture. Your partner has started writing a paragraph. The paragraph may contain errors. Read your partner's paragraph below and then follow the directions.



The students are taking turns. The girl just careful throwed the ball. The boy is looking at the ball. The ball is in the air.

<sup>&</sup>lt;sup>4</sup> The standards have been labeled to indicate Part I, Part II, or Part III (PI, PII, PIII); the mode (in PI, A = Collaborative, B = Interpretive, C = Productive) or process (in PII, A = Structuring Cohesive Texts, B = Expanding and Enriching Ideas, C = Connecting and Condensing Ideas); and the standards number (in PI, 1–12; in PII, 1–7). For the 2012 ELD Standards, please see the link in the Additional Resources section.

1	Look at this sentence.
	The students are taking turns.
	Rewrite this sentence with more details.
2	Look at this sentence.
	The girl just careful throwed the ball.
	This sentence has TWO errors. Rewrite the sentence correctly.

3	Look at these two sentences.
	The boy is looking at the ball. The ball is in the air.
	Combine the two sentences into one sentence.
4	Write a new sentence to describe what the students might do next.

### **WRITING** Write About an Experience

In this task type, students write about a familiar topic, such as a memorable classroom activity or event, based on their own personal experience.

Aligned 2012 ELD Standards: PI.C.10, PII.B.3, PII.B.4, PII.B.5, PII.C.6

### **Rubric**

Score	Descriptors
4	<ul> <li>The response provides a description of the experience named in the prompt using well-developed descriptions, details, and/or examples.</li> <li>The response is readily coherent.</li> <li>Grammar and word choice are varied and generally effective. Minor errors do not impede meaning.</li> <li>Minor errors in spelling and punctuation may be present, but they do not impede meaning.</li> <li>The response includes a paragraph of at least three sentences.</li> </ul>
3	<ul> <li>The response provides a description of an experience relevant to the prompt using some descriptions, details, or examples.</li> <li>The response is generally coherent.</li> <li>Errors and limitations in grammar and word choice may impede meaning in some sentences.</li> <li>Errors in spelling and punctuation may impede meaning at times.</li> <li>The response includes at least two sentences.</li> </ul>
2	<ul> <li>The response provides a description of an experience relevant to the prompt using some descriptions, details, or examples, but is not complete.</li> <li>The response is somewhat coherent.</li> <li>Errors and limitations in grammar and word choice impede the overall meaning.</li> <li>Errors in spelling and punctuation frequently impede meaning.</li> <li>The response includes at least one sentence.</li> </ul>
1	<ul> <li>The response may provide a limited description of the experience named in the prompt and/or conveys little relevant information.</li> <li>The response lacks coherence. It may consist of isolated words or phrases.</li> <li>Frequent errors and/or severe limitations in grammar and word choice prevent expression of ideas.</li> </ul>
0	Response contains no English, does not relate to the prompt, or includes only "I don't know."

ELPAC Practice Test—Grades 6–8 Writing

5

You are going to write a paragraph in English about your personal experience.

- Your paragraph should include at least three complete sentences and should have a beginning, a middle, and an end.
- Use descriptions, details, and examples to make your writing interesting.
- Check your writing for correct grammar, capital letters, punctuation, and spelling.
- Do not write outside the box. Please write neatly.

ou read it? Why was it interesting to you?					

### **WRITING** Write About Academic Information

In this task type, students read a graphic organizer that presents academic information. Students then answer questions about the content of the graphic organizer.

Aligned 2012 ELD Standards: PI.C.10, PI.C.11, PI.B.6, PI.C.12, PII.B.3, PII.B.4, PII.B.5, PII.C.6, PII.C.7

### **Rubric, Question 6**

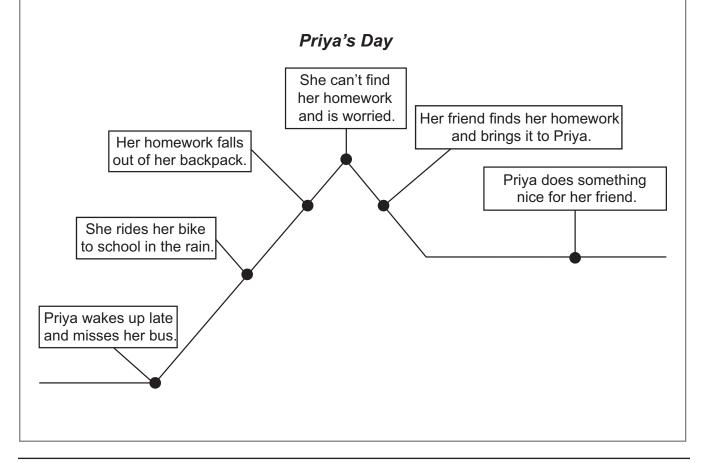
Score	Descriptors		
2	• For grades three through five: The response completely addresses the task and includes one or more relevant details from the graphic organizer.		
	• For grades six through twelve: The response completely addresses the task and includes at least two relevant details from the graphic organizer.		
	Minor errors in grammar, word choice, and/or spelling may be present, but they do not impede meaning.		
	The response contains at least one sentence.		
1	The response does not completely address the task or is missing relevant details from the graphic organizer.		
	Errors and limitations in grammar, word choice, and/or spelling impede meaning.		
	The response may consist of a word(s) or a bulleted list.		
0	The response copies the prompt, contains no English, does not relate to the prompt, or includes only "I don't know."		

### **Rubric, Question 7**

Score	Descriptors
3	• The response completely addresses the task and includes sufficient and relevant information from the graphic organizer.
	• Minor errors in grammar, word choice, and/or spelling may be present, but they do not impede meaning.
	• For grades three through five: The response includes at least two sentences.
	• For grades six through twelve: The response includes at least three sentences.
2	• The response partially addresses the task. It may not be complete or may be missing some relevant information from the graphic organizer.
	• Errors and limitations in grammar, word choice, and/or spelling may impede meaning at times.
	The response may contain fewer than the required number of sentences.
1	• The response attempts to address the task but is missing relevant information from the graphic organizer.
	Errors and limitations in grammar, word choice, and/or spelling impede meaning throughout.
	• The responses may consist of a word(s) or a bulleted list.
0	• The response copies the prompt, contains no English, does not relate to the prompt, or includes only "I don't know."

ELPAC Practice Test—Grades 6–8 Writing

You are working on a group project about a book you read in class called *Priya's Day*. Some members of your group have created a graphic organizer of the book's story line. Use the information in the graphic organizer to answer the two prompts.



6	Write one sentence explaining when Priya loses her homework. Use at least two
	details from the graphic organizer.

7	One of your group members, Shari, thinks the story, Priya's Day, has a sad ending. Using the information in the graphic organizer, explain to Shari why Priya's day has a difficult beginning, but a happy ending. Make sure you write a paragraph of at least three sentences.

### **WRITING** Justify an Opinion

In this task type, students write an essay about a school-related issue as if they will give it to a school principal. Students provide their position along with appropriate supporting reasons.

Aligned 2012 ELD Standards: PI.C.11, PI.C.12, PII.A.1, PII.B.3, PII.B.4, PII.B.5, PII.C.6

### **Rubric**

Score	Descriptors
4	<ul> <li>The response successfully expresses an opinion (grades three through five) or states a position (grades six through twelve) and provides relevant and detailed support.</li> <li>The response is readily coherent.</li> <li>Grammar and word choice are varied and effective.</li> <li>Minor errors in spelling and punctuation may be present but do not impede meaning.</li> <li>For grades three through five: The response includes at least two reasons that support the opinion using three or more sentences.</li> <li>For grades six through twelve: The response includes at least two reasons that support the position using six or more sentences.</li> <li>For grades nine through twelve: Register is appropriate.</li> </ul>
3	<ul> <li>The response expresses an opinion or states a position with some relevant support.</li> <li>The response is generally coherent.</li> <li>Errors and limitations in grammar and word choice may impede meaning in some sentences.</li> <li>Errors in spelling and punctuation minimally impede meaning.</li> <li>For grades three through five: The response includes at least one reason that supports the opinion using two sentences.</li> <li>For grades six through twelve: The response includes at least one reason that supports the position using three or more sentences.</li> <li>For grades nine through twelve: Register is mostly appropriate.</li> </ul>
2	<ul> <li>The response expresses an opinion or states a position with some relevant support but is not complete.</li> <li>The response is somewhat coherent.</li> <li>Errors and limitations in grammar and word choice impede meaning.</li> <li>For grades three through five: The response includes at least one sentence.</li> <li>For grades six through twelve: The response includes at least two sentences.</li> <li>For grades nine through twelve: Register is somewhat appropriate.</li> </ul>
1	<ul> <li>The response does not include a clear opinion or position and/or conveys little relevant information.</li> <li>The response lacks coherence.</li> <li>Frequent errors and/or severe limitations in grammar and word choice prevent expression of opinion or position.</li> <li>For grades three through five: The response may consist of isolated words or phrases.</li> <li>For grades six through twelve: The response may consist only of one sentence or of isolated words or phrases.</li> <li>For grades nine through twelve: Register may not be appropriate.</li> </ul>
0	• Response contains no English, does not relate to the prompt, or includes only "I don't know."

8

You are going to write at least one paragraph in English about an important issue.

- Think about what you will write before you begin writing.
- State your opinion clearly and give two or more reasons to support your opinion.
- The paragraph should include at least three complete sentences.
- Check your writing for correct grammar, capital letters, punctuation, and spelling.
- Do not write outside the box. Please write neatly.

The teachers in your school have decided they will not give homework for the whole school year.

Do you think that it is a good idea for teachers to stop giving homework? Write at least one paragraph in support of your opinion to give to your principal. Make sure you write at least hree sentences and include your opinion and supporting reasons.							

ELPAC Practice Test—Grades 6–8 Writing

# **Speaking Overview**

The goal of the Speaking domain in an actual test setting is to provide information about an English learner's ability to express information and ideas, support and evaluate opinions or arguments, and participate in grade-level conversations and group and class discussions.

The Speaking task types include stand-alone questions as well as sets that include a picture and/or a spoken presentation followed by one to six questions. Sets may also include a grade-appropriate chart, table, or graph. These task types provide authentic contexts for students to orally exchange information and ideas, offer and support opinions, and give presentations. The language students need to produce at school varies by the audience and the context in which speaking occurs. The different Speaking task types reflect this variation.

All Speaking questions are constructed response; that is, students answer the questions orally. Each of the Speaking questions is aligned with one or more of the 2012 ELD Standards. Alignment with the standards is provided with each task type on the pages that follow.

The Speaking domain is administered to each student individually. The Test Examiner reads aloud the directions, spoken presentations, and the questions to the student, with one exception. Summarize an Academic Presentation is delivered via an audio recording that is played through a secure online portal. Note that the audio recording is not provided with this Practice Test; however, the audio script is included. The Test Examiner scores the Speaking questions as the test is being administered.

### **SPEAKING** Talk About a Scene

In this task type, the student looks at a picture of a familiar scene in a school context. The student then answers six questions about the scene with a single word, a short phrase, or a longer response.

Aligned 2012 ELD Standards: PI.A.1, PII.B.3, PII.B.4, PII.B.5<sup>5</sup>

### **Rubric, Questions 1–3**

Score 0	Score 1
Incorrect response/not relevant/completely unintelligible/no response/response contains no English/"I don't know."	Correct response.

### **Rubric, Questions 4-6**

Score 0	Score 1	Score 2
<ul> <li>Response is not relevant.</li> <li>Response contains no English.</li> <li>No response, "I don't know," or is completely unintelligible.</li> </ul>	<ul> <li>Response is limited or partially relevant.</li> <li>Errors in grammar, pronunciation, or intonation impede meaning.</li> </ul>	<ul> <li>Response is relevant.</li> <li>Errors in grammar, pronunciation, or intonation do not impede meaning.</li> </ul>

SAY Look at the picture. I am going to ask you some questions about it.

1

Point to the student writing.

SAY What is the student doing?

2

Point to the student holding up the beaker.

SAY What is the student holding?

3

Point to the man behind the lectern.

**SAY** What is the teacher doing?

ELPAC Practice Test—Grades 6–8 Speaking


<sup>&</sup>lt;sup>5</sup> The standards have been labeled to indicate Part I, Part II, or Part III (PI, PII, PIII); the mode (in PI, A = Collaborative, B = Interpretive, C = Productive) or process (in PII, A = Structuring Cohesive Texts, B = Expanding and Enriching Ideas, C = Connecting and Condensing Ideas); and the standards number (in PI, 1–12; in PII, 1–7). For the 2012 ELD Standards, please see the link in the Additional Resources section.

4

SAY What kind of room is this?

Wait for the student's response.

- **SAY** How do you know?
  - 5
- SAY Describe the area where the students are standing.
  - 6
- **SAY** Describe what the students in the picture are wearing.



### **SPEAKING** Speech Functions

In this task type, the Test Examiner describes a situation to the student that might occur in a school context. The student then gives an answer of what he or she would say in the situation.

Aligned 2012 ELD Standards: PI.A.4, PII.B.3, PII.B.4, PII.B.5

### **Rubric**

Score 0	Score 1	Score 2
<ul> <li>Response does not address the language function.</li> <li>Response contains no English.</li> <li>No response, "I don't know," or is completely unintelligible.</li> </ul>	<ul> <li>Response addresses the language function in a limited way. Listener effort is required to interpret meaning.</li> <li>Errors in grammar, word choice, pronunciation, or intonation impede meaning.</li> </ul>	<ul> <li>Response appropriately addresses the language function in a clear way. No listener effort is required to interpret meaning.</li> <li>Errors in grammar, word choice, pronunciation, or intonation do not impede meaning.</li> </ul>





I'm going to tell you about a situation that could happen to you. Then, tell me what you would say. Make sure your answer is appropriate for your audience.



You want to know if your friend has finished working on a science project. What would you say to your friend?

(Function: asking for information)

The student might say, "Did you finish your project?" or "How is your science project going?"

### **SPEAKING** Support an Opinion

In this task type, the student gives an opinion about two activities, events, materials, or objects, and tells why one is better than the other for the student's school or community. The student is asked to give relevant reasons to support the opinion expressed.

Aligned 2012 ELD Standards: PI.A.3, PII.B.3, PII.B.4, PII.B.5, PII.C.6

#### **Rubric**

Score 0	Score 1	Score 2	Score 3
<ul> <li>An opinion is not expressed.</li> <li>Response contains no English.</li> <li>No response, "I don't know," or is completely unintelligible.</li> </ul>	<ul> <li>An opinion is expressed but is not supported. A reason is not provided, is not relevant, or is not clear. Significant listener effort may be required to interpret meaning.</li> <li>Errors in grammar, word choice, pronunciation, or intonation often impede meaning.</li> <li>Speech may consist of isolated words or phrases.</li> </ul>	<ul> <li>An opinion is expressed and supported using simple language and at least one simple relevant reason, or repeats language from the prompt. Listener effort may be required to interpret meaning.</li> <li>Errors in grammar, word choice, pronunciation, or intonation occasionally impede meaning.</li> <li>Speech may be slow, choppy, or halting.</li> </ul>	<ul> <li>An opinion is expressed and supported using effective language* and at least one relevant reason with explanation or elaboration. Little to no listener effort is required to interpret meaning.</li> <li>Errors in grammar, word choice, pronunciation, or intonation do not impede meaning.</li> <li>Speech is fairly smooth and sustained.</li> </ul>

<sup>\*</sup>Note: Effective language is defined as including all or some of the following attributes: precise vocabulary, modal verbs, text connectives, noun phrases, and verb phrases.





A local community center has money to support only one of two new classes. The first choice is a physical fitness class. The second choice is an art class. Which one do you think would be a better option for your community?

Wait for initial choice.

Justify your choice by giving relevant reasons to support your opinion.

### **SPEAKING** Present and Discuss Information

In this task type, the student views a graph, chart, or image that provides information. The student is then asked to respond to two questions about the information. The questions are read aloud by the Test Examiner, and they also appear with the image in the Test Book. During an actual administration of this task, students may take notes in their Test Book.

Aligned 2012 ELD Standards: PI.A.3, PI.C.9, PI.B.6, PII.A.2, PII.B.3, PII.B.4, PII.B.5, PII.C.6

### **Rubric, Question 9**

Score	Descriptors
3	<ul> <li>Response answers the question, including a mostly clear and accurate description of information in the graph/chart. Little to no listener effort is required to interpret meaning.</li> <li>Errors in grammar, word choice, pronunciation, or intonation do not impede meaning.</li> </ul>
	Speech is fairly smooth and sustained.
2	Response includes a limited description of information or partially accurate information in the graph/chart.  Listener effort may be required to interpret meaning.
	Errors in grammar, word choice, pronunciation, or intonation occasionally impede meaning.
	Speech may be slow, choppy, or halting.
1	Response may include information in the graph/chart, but contains little relevant or accurate information.     Significant listener effort may be required to interpret meaning.
	Errors in grammar, word choice, pronunciation, or intonation often impede meaning.
	Speech may consist of isolated word(s) or phrase(s) related to the graph/chart.
0	Response is not relevant.
	Response contains no English.
	No response, "I don't know," or is completely unintelligible.

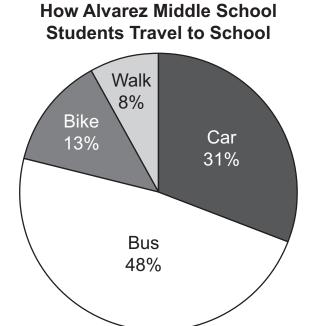
### **Rubric, Question 10**

Score	Descriptors
3	• Response uses relevant information and accurate details from the graph/chart to demonstrate whether the claim is supported or unsupported. Little to no listener effort is required to interpret meaning.
	<ul><li>Errors in grammar, word choice, pronunciation, or intonation do not impede meaning.</li><li>Speech is fairly smooth and sustained.</li></ul>
2	Response includes limited or partially accurate information from the graph/chart that demonstrates whether the claim is supported or unsupported, and the response may lack detail and clarity. Listener effort may be required to interpret meaning.
	Errors in grammar, word choice, pronunciation, or intonation occasionally impede meaning.
	Speech may be slow, choppy, or halting.
1	Response may include information from the graph/chart but does not demonstrate whether the claim is supported or unsupported or may lack understanding of the graph/chart or claim. Significant listener effort may be required to interpret meaning.
	Errors in grammar, word choice, pronunciation, or intonation often impede meaning.
	Speech may consist of isolated word(s) or phrase(s) related to the graph/chart or claim.
0	Response is not relevant.
	Response contains no English.
	No response, "I don't know," or is completely unintelligible.

ELPAC Practice Test—Grades 6–8 Speaking

- Now we are going to do a different type of question. I am going to ask you to talk about a pie chart. Look at the pie chart. You can write on the pie chart if it is helpful.
- Students at a school were asked how they travel to school in the morning. The pie chart shows the percentages of different transportation methods used by the students. Take some time to read the pie chart to yourself. Let me know when you are ready for me to ask you a question.

Give students time to read the pie chart before reading the first prompt.



Students at a school were asked how they travel to school in the morning. The pie chart shows the percentages of different transportation methods used by the students.

- **9** What does the pie chart show about how students travel to school? Include details from the pie chart in your answer.
- Is the following claim supported or not supported based on the information in the pie chart?

Claim: More students walk to school than ride a bike.

Give details from the pie chart to support your answer.

### **SPEAKING** Summarize an Academic Presentation

In this task type, the student listens to a recording of an academic presentation while looking at a related picture or pictures. The student is then asked to summarize the main points of the presentation. A symbol of a pointing finger is included to indicate where, during an actual administration, the Test Examiner points to specific parts of the picture or pictures. During an actual administration of this task type, students may take notes in their Test Book.

Aligned 2012 ELD Standards: PI.C.9, PI.B.5, PII.A.2, PII.B.3, PII.B.4, PII.B.5, PII.C.6, PII.C.7

### **Rubric**

Score	Descriptors
4	<ul> <li>A full response includes a clear summary of the main points and details of the presentation.</li> <li>Ideas are cohesive and connected.</li> </ul>
	Grammar and word choice are varied and effective; errors do not impede meaning.
	Pronunciation and intonation do not impede meaning.
	Speech is usually smooth and sustained.
3	• Response includes a mostly clear summary of some of the main points of the presentation with partial/basic details.
	Ideas are usually cohesive and connected.
	Grammar and word choice are adequate; errors occasionally impede meaning.
	Pronunciation and/or intonation occasionally impede meaning.
	Speech is fairly sustained, though some choppiness or halting may occur.
2	• Response includes a partial summary of at least one of the main points of the presentation and may lack an understanding of the main points.
	Ideas are sometimes cohesive and connected.
	Grammar and word choice are simple and repetitive; errors often impede meaning.
	Pronunciation and/or intonation often impede meaning.
	Speech may be slow, choppy, or halting.
1	• Response includes an attempt to reference the presentation/picture but conveys little relevant information.
	Ideas are rarely cohesive and connected.
	Grammar and word choice are limited and impede meaning.
	Pronunciation and/or intonation often impede meaning.
	Speech may consist of isolated word(s) or phrase(s) related to the picture.
0	Response is not relevant.
	Response contains no English.
	No response, "I don't know," or is completely unintelligible.

#### Notes:

- Minor factual inaccuracies or omissions are acceptable as long as the student expresses a clear summary of the presentation.
- Do not penalize for mispronunciation of any word that does not interfere with meaning.

### **Main Points**

A full response includes all of the following steps in the demonstration and at least one detail for each step. Steps in the demonstration:

- There is liquid (water) in one of the containers (glasses/cups/bottles).

  Details: Two (glass) containers are connected by a (glass) tube/both containers (glasses/cups/bottles) are on a hot plate (plate/stove)/the other container has no liquid (water).
- Then heat is applied to the liquid (water), it changes to a gas (evaporation/evaporates).

  Details: The hot plate is turned on/it gets hot/the liquid (water) turns into gas/the gas moves through the tube into the other container/the liquid (water) evaporates.
- The gas cools down, it changes into a liquid (condensation/condenses).

  Details: The heat is turned off/the gas cools down/and gas changes to a liquid (water)/there is the same (equal) amount of liquid (water) in each container (glass/cup).



In this part of the test, you will listen to some information.

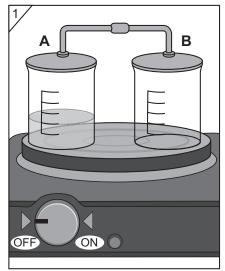
You are going to listen to some information about evaporation and condensation. You will hear the information only once. As you listen, look at the pictures in your Test Book. You may take notes as you listen.

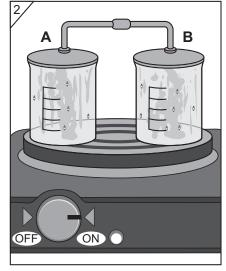
When the presentation ends, you will summarize the information that you heard. You will explain evaporation and condensation, include all the steps in the demonstration, and use relevant details and clear language.

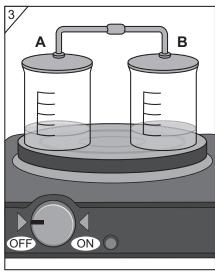
Play the recording for Speaking, Question 11. As the recording plays, point to the relevant picture in the Test Book.

After you've started the recording, do not pause or stop the recording. Do not replay any part of the recording unless a valid disruption occurs (e.g., intercom announcements, fire drills, student health issues, audio malfunctions).









### **Question 11 Recorded Audio Script**

- Look at <u>step one</u>. It shows two glass containers connected by a glass tube. There is some liquid in one of the containers. The other container has no liquid. Both containers are sitting on a hot plate. [Brief pause.]
- Look at <u>step two</u>. When the hot plate is turned on, the liquid in the first container becomes very hot. The liquid evaporates and turns into a steam or a gas. As you may know, evaporation is the process of a liquid changing into a gas. Then, the gas moves through the tube to the second container. As you can see in the picture, after a few minutes there is an equal amount of gas in both containers. [Brief pause.]
- Look at <u>step three</u>. When the hot plate is turned off, the gas in the containers slowly cools down. As it cools, condensation begins. Condensation is the opposite of evaporation. Condensation is when gas changes back into a liquid. After a short period of time, all of the steam—that is, the gas— becomes liquid again. As you can see in the picture, there is now an equal amount of liquid in each container. That is because when the liquid was heated, the gas was divided equally between the two containers. [Brief pause.]

This demonstration shows how evaporation and condensation make it possible for water to move from place to place. This process is an important part of the water cycle.

Summarize the information you heard. Be sure to

- · explain evaporation and condensation,
- include all the steps in the demonstration, and
- use relevant details and clear language.

ELPAC Practice Test—Grades 6–8 Speaking

# **Additional Resources**

# California English Language Development Standards

The ELPAC is aligned with the *California English Language Development Standards, Kindergarten Through Grade 12* (2012). These standards are available at http://www.cde.ca.gov/sp/el/er/eldstandards.asp.

# California Common Core State Standards for English Language Arts & Literacy in History/Social Studies, Science, and Technical Subjects

The 2012 ELD Standards correspond with the *California Common Core State Standards for English Language Arts & Literacy in History/Social Studies*, *Science, and Technical Subjects*, which are available at http://www.cde.ca.gov/be/st/ss/documents/finalelaccssstandards.pdf.

# Performance Level Descriptors

General performance level descriptors for the ELPAC, which describe what a student typically knows and can do at each ELPAC performance level, are available at http://www.cde.ca.gov/ta/tg/ep/elpacgpld.asp.

# A Parent Guide to Understanding the ELPAC

A resource about the ELPAC written specifically for parents and families is available at http://www.cde.ca.gov/ta/tg/ep/documents/elpacparentguide.pdf.